L'OCCITANE EN PROVENCE

EN PROVENCE LOCCITANE INTERNATIONAL S.A.



FY2018
Unaudited Trading Update
For The Three Months Ended 30 June 2017

Highlights

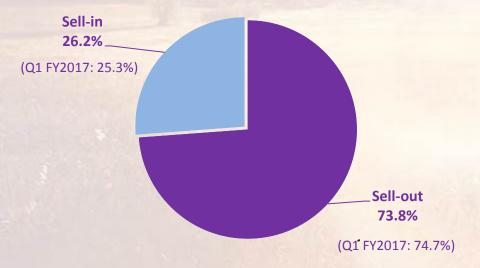
For the three months ended 30 June	2016	2017	Change
Net sales (million €) - reported rates	268.5	279.5	+4.1%
Growth at constant rates			+2.7%
Growth at constant rates excluding Le Couvent des Minimes			+3.2%
Growth per segment at constant exchange rates:			
Sell-out			+1.5%
Sell-in	7.50		+6.2%
Fastest growing countries (local currency):			
China			+26.9%
Brazil			+13.7%
Same Store Sales Growth *	-1.3%	-0.6%	+0.7 pp
Net Store openings excluding acquisition	23	4	-19
			100

^{*}Including own E-commerce and excluding stores closed for renovation

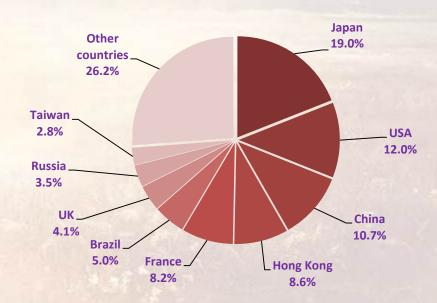


Net Sales Breakdown

Sales by segment



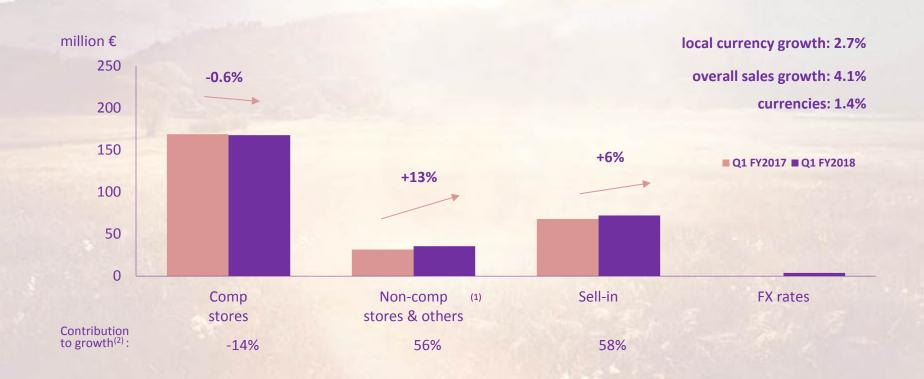
Exposure to growth markets





Net sales up 2.7%

(at constant exchange rates)

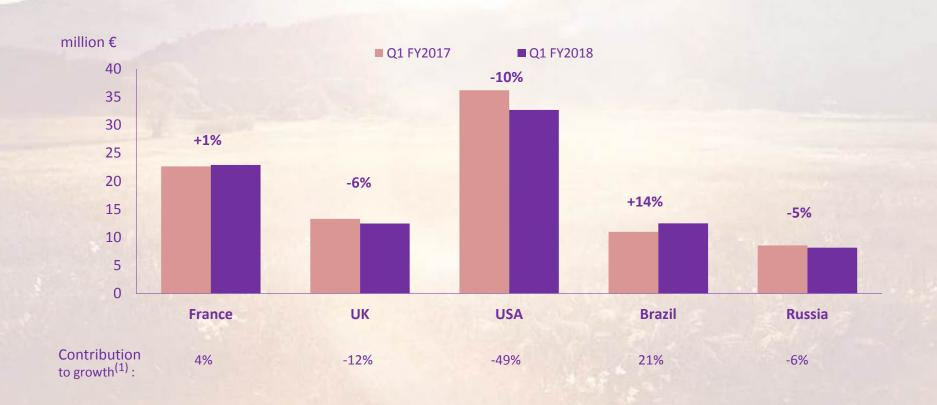


- (1) Others include marketplaces, mail-orders and other service sales
- (2) Excludes the impact of foreign currency translation effects



Sales growth by geography – Americas and Europe

(Local currency growth)







Sales growth by geography – Asia and Other Countries

(Local currency growth)







Net store openings by region:

4 net own-stores opened





Same store sales growth profile*

Q1 FY2018 compared to Q1 FY2017





^{*} Including own E-commerce and excluding stores closed for renovation

Disclaimer

This document is for information purposes only without any binding effect; in case of any inaccuracies, incompleteness or inconsistency with other documents, only the Company's latest issued annual or interim report for detailed financials shall prevail and shall be deemed to be the only official document.

The financial information and certain other information presented in a number of tables have been rounded to the nearest whole number or the nearest decimal. Therefore, the sum of the numbers in a column may not conform exactly to the total figure given for that column. In addition, certain percentages presented in the tables reflect calculations based upon the underlying information prior to rounding and, accordingly, may not conform exactly to the percentages that would be derived if the relevant calculations were based upon the rounded numbers.



The End